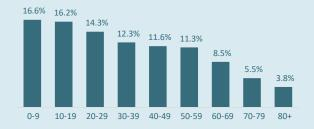
ALTONA DISTRICT

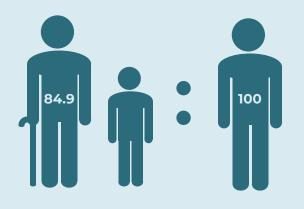
Summary of Rhinedland Municipality and Altona town for Public Health-Healthy Living

9,806 RESIDENTS



2.7% growth 2013-2018

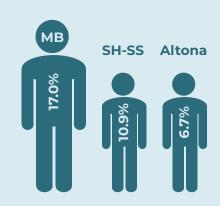




working age

PATIO

Ratio of youth (0-19) & older adults (65+) dependents to working age population (20-64), reflecting pressure on the working population to care for dependents



170 LONE PARENT FAMILIES in Altona primarily women-led



dependents

SH-SS \$60,802 MB \$59,093



live in low income a bit higher than the region & MB



HOUSING AFFORDABILITY

39% of tenants spend 30% + on shelter costs, one of the highest in the region, 13% of owners For more details & information on the overall health & health care system use of the residents in your area & the Southern Health-Santé Sud region, visit www.southernhealth.ca for the full 2019 Community Health Assessment

LABOUR FORCE

SH-SS 68.2 MB 66.1 Altona 68.6%

aged 15+ participate in labour force, more males vs. females

UNEMPLOYMENT



unemployed as a % of the labour force



SOCIAL DEPRIVATION

reflects status of family, workplace, & community relationships



MATERIALDEPRIVATION

reflects status of wealth, goods, & conveniences

BETTER VS. MB BUT WORSENING


WORSE VS. MB BUT IMPROVING

EDUCATION



age 15+ with no high school diploma: the education level with the highest % in Altona is those with no diploma

SUBSTANCE ABUSE



Altona lower vs. MB

IN SOUTHERN HEALTH-SANTÉ SUD...



in SH-SS report moderate/severe food insecurity



in SH-SS report poor/fair mental health

COMMUNITY BELONGING

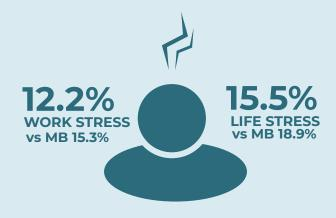


SH-SS

22.7% very strong

50.2% somewhat strong

21.5% somewhat/very weak



in SH-SS report quite a bit /extremely stressful