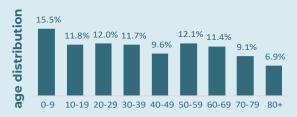
CARMAN DISTRICT

Summary for the Carman Poverty Reduction Committee

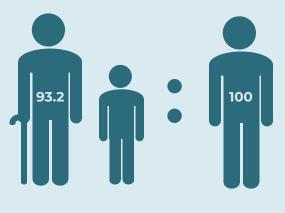
5,850 RESIDENTS







female life expectancy higher vs. MB & improving

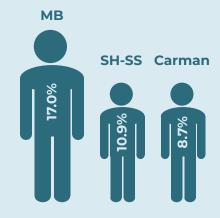


dependents

working age

RATIO

Carman had the highest ratio of youth (0-19) & older adults (65+) dependents to working age population (20-64) in the region, indicating more pressure on the working population to care for dependents



135 LONE PARENT FAMILIES in Carman primarily women-led



SH-SS \$60,802 MB \$59,093



live in low income similar to the region & MB



HOUSING AFFORDABILITY

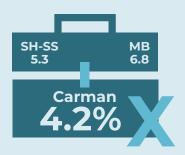
31% of tenants & 7% owners spend 30% + on shelter costs, similar to regional prevalence For more information on the health of the residents in your area & Southern Health-Santé Sud, visit www.southernhealth.ca for the complete 2019 Community Health Assessment.

LABOUR FORCE

SH-SS 68.2 MB 66.1 Carman 63.1%

aged 15+ participate in labour force, more males vs. females

UNEMPLOYMENT



unemployed as a % of the labour force



SOCIALDEPRIVATION

reflects status of family, workplace, & community relationships



MATERIALDEPRIVATION

reflects status of wealth, goods, & conveniences

WORSE VS. MB BUT IMPROVING


WORSE VS. MB & WORSENING

EDUCATION



with no certificate, degree, diploma but the majority (46.9%) have postsecondary education

SUBSTANCE USE



disorders lower vs. MB

IN SOUTHERN HEALTH-SANTÉ SUD...



in SH-SS report moderate/severe food insecurity

COMMUNITY BELONGING

22.7% very strong

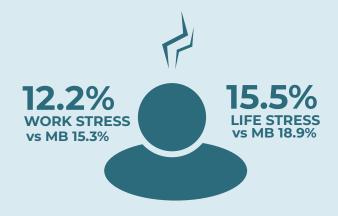
SH-SS

50.2% somewhat strong

21.5% somewhat/very weak



in SH-SS report poor/fair mental health



in SH-SS report quite a bit /extremely stressful