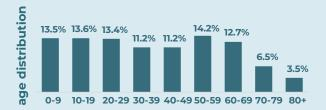
Southern Health-Santé Sud (SH-SS) 2019 Community Health Assessment

RED RIVER SOUTH DISTRICT

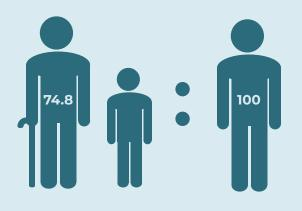
Summary of Montcalm RM, Emerson-Franklin Municipality, & Roseau River Anishinabe First Nation for Public Health-Healthy Living

4,536 RESIDENTS







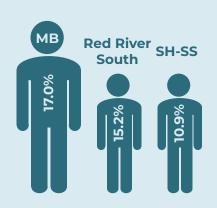


dependents

working age

RATIO

Ratio of youth (0-19) & older adults (65+) dependents to working age population (20-64), reflecting pressure on the working population to care for dependents



180 LONE PARENT FAMILIES primarily women-led



SH-SS \$60,802 MB \$59.093



SH-SS 15 % and 21.1% MB 15% and 21.9%



HOUSING AFFORDABILITY

23% of tenants and 10% of owners spending 30% + on shelter costs

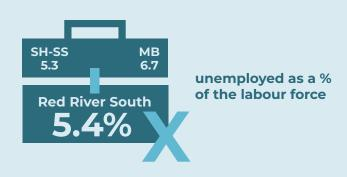
For more details & information on the overall health & health care system use of the residents in your area & the Southern Health-Santé Sud region, visit www.southernhealth.ca for the full 2019 Community Health Assessment

LABOUR FORCE

SH-SS MB 66.1 Red River South 58.2%

aged 15+ participate in labour force, more males vs. females

UNEMPLOYMENT





SOCIALDEPRIVATION

reflects status of family, workplace, & community relationships




MATERIAL DEPRIVATION

reflects status of wealth, goods, & conveniences

BETTER VS. MB BUT WORSENING

WORSE VS. MB BUT IMPROVING

EDUCATION



age 15+ with no certificate, degree, diploma, similar % to other education levels

SUBSTANCE USE



disorders similar to the region & MB

IN SOUTHERN HEALTH-SANTÉ SUD...



in SH-SS report moderate/severe food insecurity



in SH-SS report poor/fair mental health

COMMUNITY BELONGING

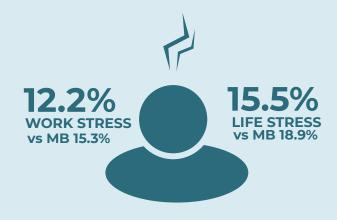


SH-SS

22.7% very strong

50.2% somewhat strong

21.5% somewhat/very weak



in SH-SS report quite a bit /extremely stressful