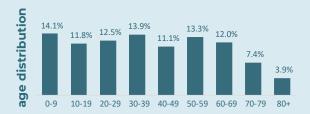
Southern Health-Santé Sud (SH-SS) 2019 Community Health Assessment

# ST. PIERRE/DE SALABERRY DISTRICT

**Summary of De Salaberry RM** 

#### 4,396 RESIDENTS







SH-SS \$60,802 MB \$59,093

# 

SH-SS: 15% and 21.1% MB: 15% and 21.9%



HOUSING AFFORDABILITY

31% of tenants & 9% owners spend 30% + on shelter costs, similar to region & province



#### **EDUCATION**

aged 15+ with no certificate, degree, diploma but more (44.5%) have postsecondary education

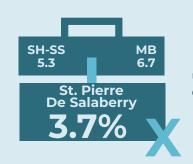


# SOCIOECONOMIC FACTOR INDEX

reflects socioeconomic conditions and social determinants of health (income, marital status, education, unemployment)

**BETTER VS. MB & IMPROVING** 

#### UNEMPLOYMENT



unemployed as a % of the labour force

## **MORTALITY**



male & female higher vs. MB and increasing over time



PREMATURE DEATHS lower vs. MB



## **CARDIOVASCULAR DISEASES**



HYPERTENSION increasing over time



STROKE RATE decreasing over time

# **MUSCULOSKELETAL DISEASES**




ARTHRITIS increasing over time



OSTEOPOROSIS decreasing over time

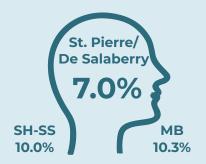
## **MENTAL HEALTH**



MOOD & ANXIETY DISORDERS lower vs. MB




SUBSTANCE USE DISORDERS lower vs. MB



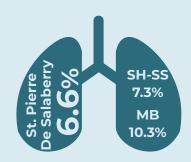
DEMENTIA lower vs. MB

# St. Pierre/De Salaberry



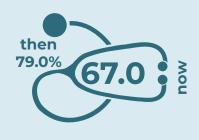
#### **DIABETES**

prevalence lower vs. MB BUT increasing over time (incidence also lower vs. MB)



# RESPIRATORY MORBIDITY lower vs. MB BUT increasing

# **PRIMARY CARE**



MAJORITY OF CARE decreasing over time

MB 18.5%



St. Pierre/
De Salaberry

SH-SS 19.2%



25.2%

BENZODIAZEPINE OVERPRESCRIBING TO COMMUNITY OLDER ADULTS higher vs. MB & highest in the region



#### **DEFINITIONS**

**Median household income:** Median combined total income after tax of all household members aged 15+ years

**Low income:** 50% of the median income in Canada adjusted for family size and composition, as a % of households and % of children (17 years and younger)

**Housing affordability:** Housing is un-affordable when spending 30+ % of total household income on shelter expenses (e.g., electricity, water, municipal services, rent, mortgage, etc.)

**Education:** % ages 15+ years with no certificate, diploma, or degree

**Socioeconomic Factor Index:** Reflects socioeconomic status and social determinants of health as a composite score of average household income, % of single parent households, unemployment rate ages 15+ years, and % ages 15+ years with no high school graduation

**Unemployment:** % ages 15+ years unemployed as a % of the labour force population

Life expectancy: Expected length of life in years based on patterns of mortality

Premature mortality: Number of deaths before the age of 75 years per 1,000 population

**Teen pregnancies:** Rate of pregnancies (live births, stillbirths, abortions, and ectopic pregnancies) per 1,000 female residents ages 15-19

**Hypertension:** % ages 19+ years diagnosed with high blood pressure

Stroke rate: Number of hospitalization or deaths due to stroke per 1,000 residents ages 40+ years

**Arthritis:** % ages 19+ years diagnosed with arthritis (rheumatoid or osteoarthritis)

Osteoporosis: % 50+ years diagnosed with osteoporosis, which reduces bone density

Mood and anxiety disorders: % adults diagnosed with mood or anxiety disorders

Substance use disorders: % adults diagnosed with substance use disorders (alcohol and/or drug)

**Dementia:** % 55+ years diagnosed with dementia

**Diabetes prevalence:** Total % of residents with diagnosed (Type 1 and 2) diabetes (incidence: new diagnoses per 100 person-years)

**Total respiratory morbidity:** % diagnosed with respiratory disease (asthma, chronic or acute bronchitis, emphysema, or chronic airway obstruction)

Majority of care: % who received at least 50% of their ambulatory visits from the same physician or nurse practitioner - continuity is associated with improved satisfaction and better health outcomes

**Benzodiazepine overprescribing (community):** % ages 75+ years living in community (excludes personal care homes) who had at least 2 prescriptions for benzodiazepines or at least 1 dispensed with more than a 30-day supply - Benzodiazepines are used to treat seizures, anxiety, and insomnia but are not recommended for older adults because of safety concerns (e.g., confusion, memory loss, coordination)