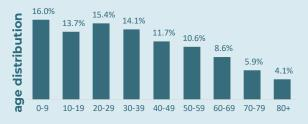
Southern Health-Santé Sud (SH-SS) 2019 Community Health Assessment

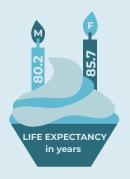
STEINBACH DISTRICT

Summary for the Steinbach Poverty Group


21,138 RESIDENTS







female life expectancy higher vs. MB




dependents

working age

RATIO

Ratio of youth (0-19) & older adult (65+) dependents to working age population (20-64) reflecting pressure on the working population to care for dependents



510 LONE PARENT FAMILIES primarily women-led



SH-SS \$60,802 MB \$59,093



live in low income similar to the region & MB



HOUSING AFFORDABILITY

Among the highest % tenants (39%) in the region spending 30% + on shelter costs, and 14% of owners

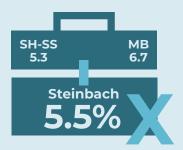
For more details & information on the overall health & health care system use of the residents in your area & the Southern Health-Santé Sud region, visit www.southernhealth.ca for the full 2019 Community Health Assessment

LABOUR FORCE

SH-SS MB 66.1 Steinbach 68.5%

aged 15+ participate in labour force, more males vs. females

UNEMPLOYMENT



unemployed as a % of the labour force



SOCIALDEPRIVATION

reflects status of family, workplace, & community relationships



MATERIAL DEPRIVATION

reflects status of wealth, goods, & conveniences

WORSE VS. MB & WORSENING

WORSE VS. MB BUT IMPROVING

EDUCATION




age 15+ with no certificate, degree, diploma but more (40.3%) have postsecondary education

SUBSTANCE USE



disorders lower vs. MB

IN SOUTHERN HEALTH-SANTÉ SUD...



in SH-SS report moderate/severe food insecurity

COMMUNITY BELONGING

22.7% very strong

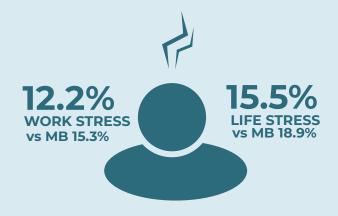
SH-SS

50.2% somewhat strong

21.5% somewhat/very weak



in SH-SS report poor/fair mental health



in SH-SS report quite a bit /extremely stressful