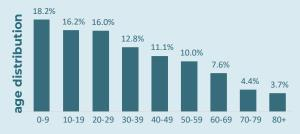
WINKLER DISTRICT


Summary of city of Winkler for Public Health-Healthy Living

17,346 RESIDENTS









dependents

working age

RATIO

Ratio of youth (0-19) & older adults (65+) dependents to working age population (20-64), reflecting pressure on the working population to care for dependents



285 LONE PARENT FAMILIES in Winkler primarily women-led



SH-SS \$60,802 MB \$59,093



live in low income similar to the region & MB



HOUSING AFFORDABILITY

35% of tenants and 12% of owners spending 30% + on shelter costs

For more details & information on the overall health & health care system use of the residents in your area & the Southern Health-Santé Sud region, visit www.southernhealth.ca for the full 2019 Community Health Assessment

LABOUR FORCE

SH-SS MB 66.1 Winkler 67.6%

aged 15+ participate in labour force, more males vs. females

UNEMPLOYMENT



unemployed as a % of the labour force



SOCIAL DEPRIVATION

reflects status of family, workplace, & community relationships



MATERIALDEPRIVATION

reflects status of wealth, goods, & conveniences

WORSE VS. MB AND WORSENING


WORSE VS. MB AND WORSENING

EDUCATION



age 15+ with no high school diploma: the education level with the highest % in Winkler is those with no diploma

SUBSTANCE USE



disorders lower vs. MB

IN SOUTHERN HEALTH-SANTÉ SUD...



in SH-SS report moderate/severe food insecurity



in SH-SS report poor/fair mental health

COMMUNITY BELONGING

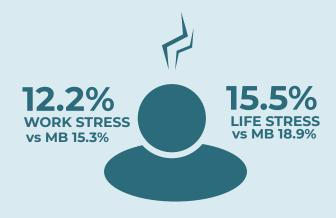


SH-SS

22.7% very strong

50.2% somewhat strong

21.5% somewhat/very weak



in SH-SS report quite a bit /extremely stressful